

Element,

Affordable Ambiance

- The **best value** for the entry-level home market
- True 36" and 42" brick-to-brick openings
- Convenient ash lip helps reduce ash spillage into the room
- Radiant design allows finishing materials to be brought to the edge of the opening, creating a contemporary look with no grille and minimal exposed metal
- User-friendly front damper handle that locks into both open and closed positions
- SL300 Series venting
- A hearth extension is required
- Tested and listed to **UL safety standards**
- Heatilator 20-year Buyer Protection Plan

Options*

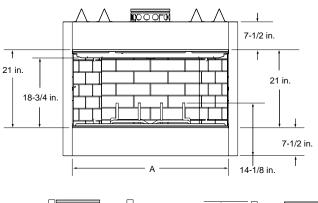


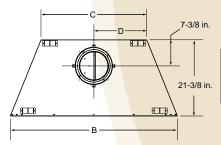
DM Doors



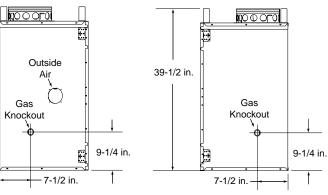
Fireside Gas Logs

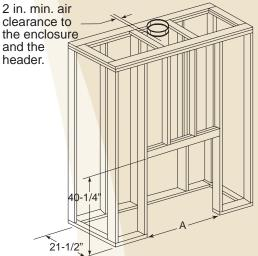
Product Dimensions





	A	В	С	D
EL36	36"	42"	23-3/4"	11-7/8"
EL42	42"	48"	29-3/4"	14-7/8"





Framing Dimensions

	Α	
EL36	42"	
EL42	48"	

AVAILABLE FROM

meatilator

The first name in fireplaces

a brand of Hearth & Home Technologies Inc.

1915 West Saunders Street • Mt. Pleasant, Iowa 52641

800-927-6841 • heatilator.com

The information provided in this literature is for planning purposes only. Please consult the installation manual for actual installation.

*Please consult the MSRP book for a complete list of optional accessories. Photo on cover shown with Fairfield surround and green granite.